

EUTxx-RS / QUTxx-RS / SUTxx-RS

SUGGESTED TOOLS AND MATERIALS



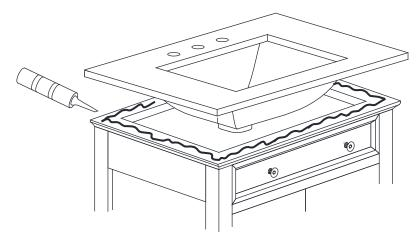


Sealant

Tape Measure

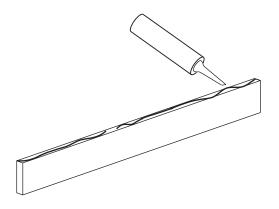
VANITY TOP INSTALLATION

1



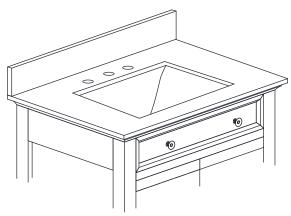
Apply bead of quality sealant evenly along the top of the vanity.

2



Apply silicone sealant evenly along the bottom and backside of backplash.

3



Finally, place the bottom side of back splash with sealant onto the countertop and check alignment of backsplash. Adjust the leg levelers as needed