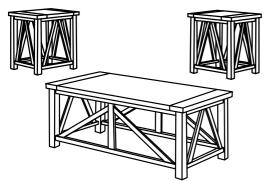
Progressive®ASSEMBLY INSTRUCTION furniture Item No: T388-95

Description: 3 PACK COCKTAIL & 2 END TABLES

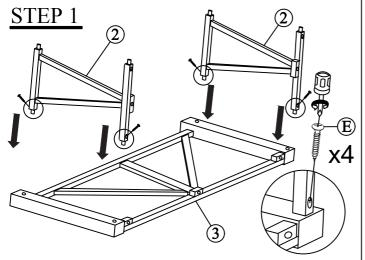


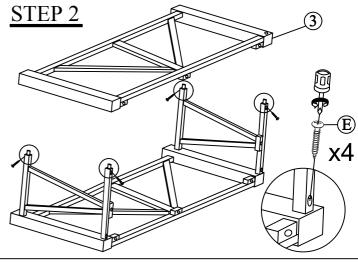
IMPORTANT NOTE:

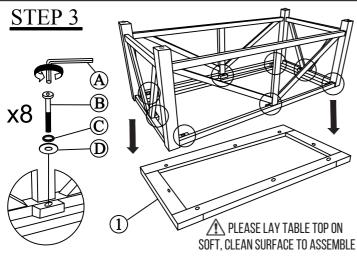
- •Place all wooden parts on a clean and smooth surface such as a rug or carpet to avoid the parts from being scratched.
- •Check to be sure that you have all parts and hardware.
- •Remove all wrapping materials, including staples & packing straps before you start to assemble.
- •Do not tighten all screws/bolts until all completely assembled.
- •Keep all hardware parts out of reach of children.

	~		
PARTS LIST			
NO.	COMPONENT		QTY.
1	COCKTAIL TABLE TOP		1 PCS
2	COCKTAIL SIDE FRAME		2 PCS
3	COCKTAIL LEG FRAME		2 PCS
4	END TABLE TOP		2 PCS
5	END SIDE FRAME		4 PCS
6	END LEG FRAME		4 PCS

HARDWARE LIST			
NO.	DESCRIPTION	QTY.	
A	M4 x 100MM ALLEN KEY	1 PCS	
В	M6 x 35MM JCBC BOLT	20 PCS	
С	M6 x 13MM SPRING WASHER 0	20 PCS	
D	M6 x 19MM FLAT WASHER 0	20 PCS	
Е	M4 x 38MM PAN HEAD SCREW	24 PCS	

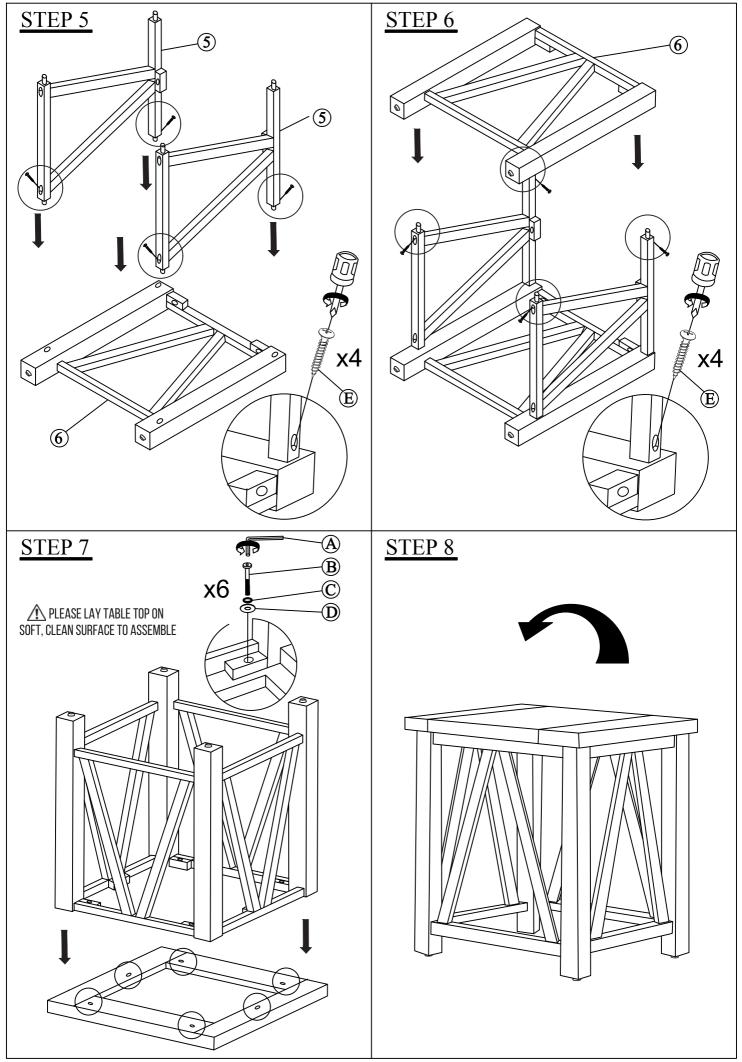








MADE IN MALAYSIA 20210125



MADE IN MALAYSIA 20210125